DT SWISS ACADEMY

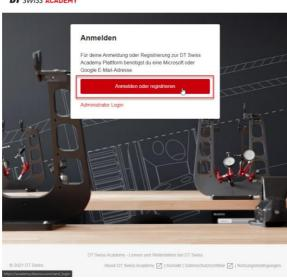
PAGE 1/3

REGISTRATION GUIDEDT SWISS ACADEMY

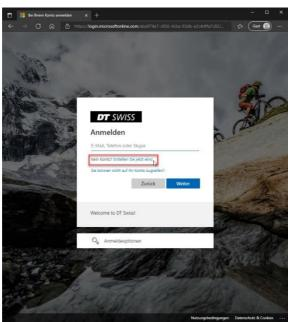
1. LOG IN OR REGISTER



Please choose «Log in or register».



2. REGISTER

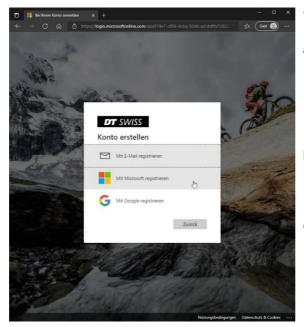


If you have already signed up at DT Swiss Academy, you can login with your email address.

If you have not yet created an account with us, then please choose «No account? Create one.»

DT SWISS ACADEMY

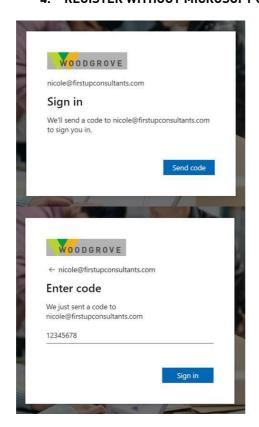
PAGE 2/3 3. REGISTRER



There are three options to create an account:

- a) Register with e-mail: Choose this option if your company e-mail address is already associated with Microsoft.
 If you do not have a Google or Microsoft e-mail-address, you have the option to sign up here.
- b) Register with Microsoft: Choose this option if you have a private e-mail address that is associated with Microsoft.
- c) Register with Google: Choose this option if you have a Google e-mail address.

4. REGISTER WITHOUT MICROSOFT ODER GOOGLE



You are now registered at DT Swiss Academy.

After verification of your dealer details, we will

activate your account for the learning platform.

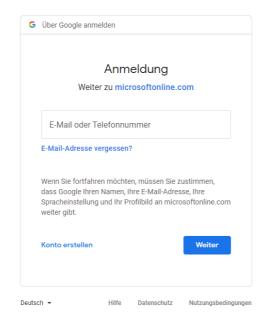
When you register for the first time and every time you log in, a PIN will be sent to your e-mail-

address. You have to enter the PIN before

accessing the platform.

DT SWISS ACADEMY

PAGE 3/3 5. REGISTER WITH MICROSOFT OR GOOGLE



Now use the selected provider's login screen and the password that you already use with this provider.

This is also the e-mail address and the password you will use to log in.

You are now registered at DT Swiss Academy.

After verification of your dealer details, we will activate your account for the learning platform.